(No. 18.)



# 1899.


# PARLIAMENT OF TASMANIA.

# NEW TOWN CHARITABLE INSTITUTION:

# REPORT FOR 1898.

Presented to both Houses of Parliament by His Excellency's Command.

## Cost of printing-£2 17s.



#### NEW TOWN CHARITABLE INSTITUTION.

#### REPORT FOR 1898.

### New Town, 31st December, 1898.

I HAVE the honour to submit the Annual Report of the New Town Charitable Institution for the year 1898.

#### Strength.

The number of inmates on the books during the year was-Males, 459; Females, 296; Total, 755; a decrease of 50 compared with 1897.

The number in the Institution, including children, on 31st December, 1898, was 426, or 44less than in 1897.

The highest number of inmates at any one time was 497, and the lowest 423. Compared with 1897 this shows a decrease respectively of 27 and 47. The average daily number during the year was 470.46, a decrease of 28.69 compared with

1897.

#### Admissions.

The number admitted during the year was 285, as against 291 in 1897.

#### Discharges.

The number discharged was 198, as against 232 in 1897.

SIR.

#### Mortality.

The deaths during the year numbered 131, or 17.35 per cent., as against 103, or 12.80 per cent., for 1897. The average age, exclusive of children, of those who died was 72.26 years, the maximum age being 96, and the minimum 27 years. 39 averaged over 80 years of age, and the average of the 16 oldest was 80.50 years. Fuller particulars under this head will be found in Det or O in the Average term. Return C. in the Appendices.

#### Ages.

The approximate Ages of inmates, exclusive of children, remaining in the Institution on the 31st December, 1898, were as follows :----

	Males.	Females.	Total.	Per cent.
90 years and upwards Between 80 and 90 years Ditto 70 and 80 ,, Ditto 60 and 70 ,, Ditto 50 and 60 ,, Under 50 years	$     \begin{array}{r}       3 \\       72 \\       119 \\       28 \\       10 \\       21     \end{array} $	$ \begin{array}{c} 2 \\ 19 \\ 57 \\ 33 \\ 12 \\ 39 \end{array} $	5     91     176     61     22     60	$ \begin{array}{r} 1 \cdot 20 \\ 21 \cdot 93 \\ 42 \cdot 41 \\ 14 \cdot 70 \\ 5 \cdot 30 \\ 14 \cdot 46 \end{array} $
TOTAL Average age Average age in previous year	253 72·30	$   \begin{array}{c}             33 \\             162 \\             62 \cdot 47 \\             63 \cdot 79 \\         \end{array} $		100.00

### (No. 18.)

### Civil Condition.

The Civil Condition of those on the books during the year was as follows :---

	Males.	Females.	Total.	Per cent.	Per cent. in 1897.
Free by servitude Free to Colony Born in Colony	145	$\begin{array}{c}104\\94\\98\end{array}$	358 239 158	$\begin{array}{c} 47 \cdot 42 \\ 31 \cdot 66 \\ 20 \cdot 92 \end{array}$	$52 \cdot 30 \\ 29 \cdot 32 \\ 18 \cdot 38$
TOTAL	459	296	755	100.00	
Previous year	495	310	805		

#### Birth-places.

The Birth-places of those on the books during the year were as follows :----

	Males.	Females.	Total.	Per cent.	Per cent. in 1897.
Australian Colonies and Tasmania England and Wales Ireland Scotland Other British Possessions Foreign Countries	$61 \\ 235 \\ 112 \\ 35 \\ 5 \\ 11$	$     \begin{array}{r}       117 \\       53 \\       94 \\       27 \\       2 \\       3     \end{array} $	$178 \\ 288 \\ 206 \\ 62 \\ 7 \\ 14$	$\begin{array}{c} 23 \cdot 58 \\ 38 \cdot 15 \\ 27 \cdot 28 \\ 8 \cdot 21 \\ 0 \cdot 92 \\ 1 \cdot 86 \end{array}$	$   \begin{array}{r}     19 \cdot 63 \\     41 \cdot 86 \\     28 \cdot 20 \\     7 \cdot 70 \\     1 \cdot 00 \\     1 \cdot 61   \end{array} $
Тотаl	459	296	755	100.00	

#### Education.

The Education of those on the books during the year was as follows :---

	Males.	Females.	Total.	Per cent.	Per cent. in 1897.
Read and write Read only Neither read nor write Superior Education	58 146	$102 \\ 42 \\ 152 \\$	$352 \\ 100 \\ 298 \\ 5$	$\begin{array}{c} 46 \cdot 62 \\ 13 \cdot 24 \\ 39 \cdot 47 \\ 0 \cdot 67 \end{array}$	$\begin{array}{c} 45 \cdot 34 \\ 11 \cdot 68 \\ 41 \cdot 71 \\ 0 \cdot 68 \end{array}$
TOTAL	459	296	755	100.00	

#### Religion.

	Males.	Females.	Total.	Per cent.	Per cent. in 1897.
Church of England Church of Rome Church of Scotland	151 77 25	84 77 12	$235 \\ 154 \\ 37$	$55 \cdot 16 \\ 36 \cdot 15 \\ 8 \cdot 69$	$56.38 \\ 36.81 \\ 6.81$
Тотаг	253	173	426	100.00	

#### Expenditure.

The gross expenditure for the year was £5635 0s. 5d., as against £5400 0s. 11d. in 1897. The receipts were £459 6s. 7d., being £20 5s. 11d. less than in 1897. The net expenditure was £5175 13s. 10d., or £250 5s. 5d. more than in 1897.

The cost per head on gross expenditure was  $\pounds 11$  19s. 6d., and on net expenditure  $\pounds 11$ , or  $\pounds 1$  3s. 2d., and  $\pounds 1$  2s. 10d. more respectively than in 1897.

The increased cost was caused mainly through the advanced price of provisions and the falling off in the number of inmates. The claim made against the Imperial Government for maintenance of paupers chargeable to

The claim made against the Imperial Government for maintenance of paupers chargeable to Imperial funds was  $\pounds 265\ 5s.$ ; if credit were taken for this amount, the net cost would be reduced to  $\pounds 10\ 8s.\ 9d.$ , or 7d. per diem.

#### Repairs and Improvements.

The sum of £296 19s. 6d. was expended in repairs to the buildings; of this amount £49 16s. 9d. was for stripping off. shingles and roofing certain buildings with galvanised iron, and £83 18s. 11d. for spouting, &c.; the balance was for materials.

In addition to the works mentioned, which were done by contract, the following works were carried out by inmate labour :-- New steps and hearthstones to various parts of the buildings, drainpipes laid down, floors asphalted, and officers' quarters papered and painted, and several of the wards renovated.

#### Garden:

Gardening operations were carried on as usual, and the value of vegetables raised in the Institution was  $\pounds 92$  2s. 6d.

#### Religious Services.

The spiritual wants of the inmates have, as usual, been attended to by the Chaplains, and services have been held by the Sisters of Charity, Flower Mission, Lay Readers, Christian Endeavour Society, Salvation Army, and others.

#### Entertainments, Treats, &c.

During the year entertainments were given by the New Town Comedy Club, Butchers Variety Company, H.M.S. Wallaroo Minstrel Company, and others, and were much appreciated by the inmates.

On Christmas Day and Queen's Birthday the usual treat of plum pudding and roast beef was given by the Government, and the Cascade Brewery Company, with their usual liberality, contributed a hogshead of beer on Christmas Day.

The Honourable F. W. Piesse, M.L.C., and Mr. Parsons of Adelaide, donated funds for the purchase of Christmas extras. The Venerable Archdeacon Whitington treated the inmates to tobacco on Christmas Day.

Honourable J. Watchorn, M.L.C., sent five gallons of ale for male inmates in Hospital, and Mr. H. Watson sent several tins of Keen's Curry Powder for the use of the inmates. On the 10th August a number of the Hobart butchers visited and distributed tobacco, fruit, and lollies among the inmates.

#### Lying-in Home.

Full particulars under this head will be found in the annexed Return marked E.

# Library.

The proprietors of the Mercury, Tasmanian News, Church News, and the Monitor have, as susual, supplied free copies of their publications during the year.

My appointment to another branch of the Government service on the 1st January, 1899, severs my connection with this Department; and in leaving I would like to place on record my high appreciation of the ever ready and zealous services of the officers with whom I have been associated in the work of this Institution during a period of nearly ten years. In handing over the charge to my successor, Mr. F. R. Seager, who has hitherto acted as my assistant, I feel convinced that the interests of the Institution will be fully maintained, and that the Government have made a wise selection by his appointment to the position of Superintendent.

#### I have the honour to be, Sir,

Your most obedient Servant,

GEO. RICHARDSON, Superintendent.

The Hon. the Chief Secretary.

## (No. 18.)

6 A.

RETURN showing the Expenditure of the New Town Charitable Institution for the Year 1898; the Receipts for the same period, and the Net Cost per head.

EXPENDITURE. Salaries Provisions Clothing, bedding, stores, & stationery Fuel and light Medicines and medical comforts	2689 519 373	16 7	4 7 3	RECEIPTS. Fees for maintenance of inmates Sale old stores Ditto vegetables Money found on deceased inmates Mangling performed		7	d. 0 0 0 8 2
Miscellaneous, including funeral ex- penses	202 296	3	3	Labour of men at cemetery	93 0 5175	11 5	$\tilde{6}$ 9
TOTAL	£5635	0	5	Τοται			<u></u>
" (In	olonial) nperial	) ) <b>.</b>		ily Number. 280.43 10.49 			

B.

RETURN showing the estimated probable Cost of the New Town Charitable Institution, and the actual Amount expended, for the Year 1898.

Head of Service.	Per Es	stim	ate.	Actual Cost.	Increase.	Decrease.		
	£	<i>s</i> .	<u>.</u> d.	£ s. d.	£ s. d.	£ s. d.		
Salaries	-1502	0	0	1487 7 11	•••	$14 \ 12 \ 1$		
Provisions	2550	-0	0	$2689 \ 16 \ 4$	$139 \ 16 \ 4$	•••		
Clothing, bedding, stores, & stationery	550	0	0	519 7 7		$30 \ 12 \ 5$		
Medicines and medical comforts Miscellaneous, including funeral ex-	65	0	0	$65 \hspace{0.1cm} 19 \hspace{0.1cm} ^{\circ} \hspace{0.1cm} 7$	0197	••••		
penses	160	0	0	202 3 3	42 3 3			
Fuel and light		Õ	<u>0</u> ·	373 6 3	23 6 3			
Repairs to buildings	300	Õ	Ů	296 19 6	•••	3 0 6		
TOTAL	£5477	0	0	5635 0 5	206 5 5*	48 5 0		

\* Provided for upon Supplementary Estimate.

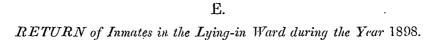
			-					Betw	rcen t	he Ag	res of-							
	Children	20 t	to 30.	30 t	o 40.	. 40 to 50.		50 to 60.		0. 60 to 70.		70 to 80.		80 to 90.		90 to 100.		AL.
	0	м.	F.	м.	F.	м.	F.	м.	F.	м.	F.	м.	F.	м.	F.	м.	F.	ToT.
Brain Disease					<u></u>					2					 			2
Cancer					1					3		1						$\tilde{5}$
Morbus Cordis.													2		••••			2
Paralysis	•••					•••	••••		• • • •	1	1				•••	· •••	[	2
Phthisis				••••	1	3	••••							. •••	•••		••••	4
r r v	•••			•••	1	••••		}	•••	••••			•••	••••	••••			1
Abscess		1		••••		••••	••••	· · · ·		····					·			1
Senile Debility	••••	•••		•••	•••	•••		L L	•••	10	10	38	13	27	7	4	ų••	110
Premature Birth		•••							•••	••••		•••	•••				••••	
Marasmus Bronchitis	-	•••	••••	•••	•••	•••			1	•••	•••		•••		· •••	•••		1
Fistula	•••	ļ ••••		•••	•••	•••			-	1	••••	•••	•••					1
								····	••••					····		····		
TOTALS	2	1	• •••	•••	3	3	•••	1	1	17	11	39	15	27	7	4		131

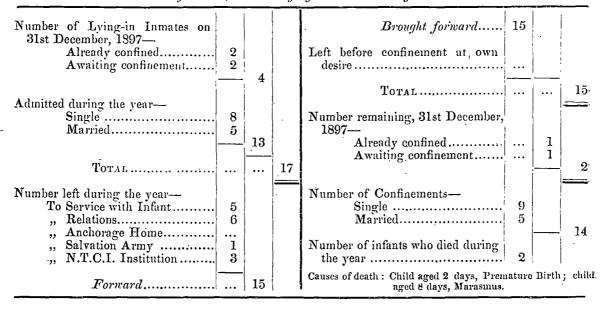
C. RETURN of Deaths at the New Town Charitable Institution during the Year 1898.

D.

DECENNIAL Return showing the Number of Persons admitted, discharged, and remaining in the New Town Charitable Institution on the 31st December in each year, Net Cost of the Institution. and the Net Cost per Head.

	ing the	during 1r.	the Year.	Remain 31st De	ning on cember.	Number		
Years.	Admitted during Year.	Discharged du the Year.	Died during t	Number.	Average Agu.	Average daily	Net Cost of Institution.	Net Cost per Head.
							£ s. d.	£ s. d.
1889	552	484	112	520	68.00	589	8176 12 1	13 17 8
1890	603	456	127	540	67.75	592	8263 3 11	$13\ 19\ 2$
1891	530	413	153	504	70.08	545	7427 14 1	13 12 7
1892	510	387	109	518	69.61	537	7685 16 8	14 6 3
1893	538	419	122	515	70.02	542	6158 18 10	11 7 5
1894	448	313	112	538	70.58	349	5336 15 <b>3</b>	9145
1895	371	300	86	523	70.58	345	5216 6 6	9111
1896	357	276	90	514	69.78	530	4857 15 3	933
1897	291	232	103	470	70.05	499	4920 8 5	9 17 2
1898	285	198	131	426	68.47	470	5175 13 10	11 0 0





······

### JOHN VAIL, GOVERNMENT PRINTER, TASMANIA.